

PARA LIGHT ELECTRONICS CO., LTD.

11F., No. 8, Jiankang Rd., Zhonghe Dist., New Taipei City 235, Taiwan Tel: 886-2-2225-3733 Fax: 886-2-2225-4800 E-mail: para@para.com.tw www.paralighttaiwan.com

DATA SHEET

PART NO.: L-T3535IR1CT-55-72-2W-ZGY

REV: <u>A / 0</u>

CUSTOMER'S APPROVAL:

DCC:

DRAWING NO.: DS-81P-19-0032

DATE: 2019-07-26

PAGE

1



Part No.: L-T3535IR1CT-55-72-2W-ZGY REV:A/0

Technical Data Sheet

1. Gesture recognition

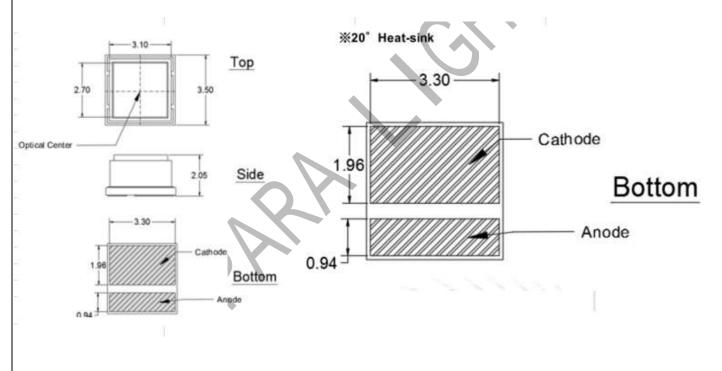
4. Face recognition

- Distance sensing
 AR/VR
- Spatial positioning
 LIDAR

Features

- 2. Suitable for all SMT assembly methods.
- 3. Compatible with infrared and vapor phase reflow solder process.
- 4. Compatible with automatic placement equipment.
- 5. This product doesn't contain restriction Substance, comply ROHS standard

■Package Dimensions





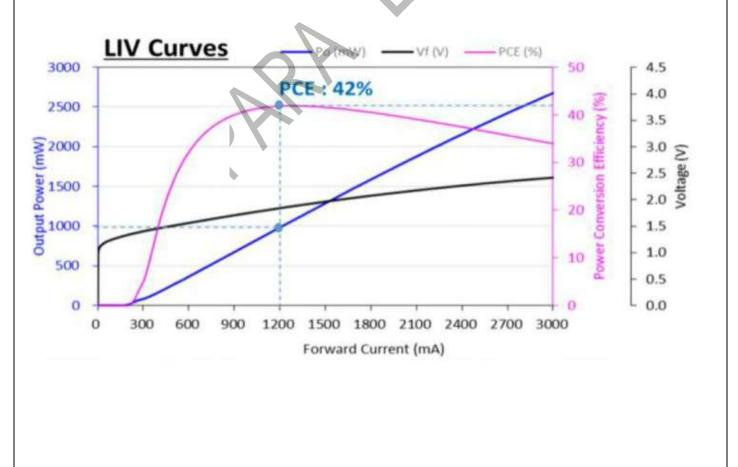
Part No.: L-T3535IR1CT-55-72-2W-ZGY

REV:A / 0

■Absolute Maximum Ratings(Ta=25°C)

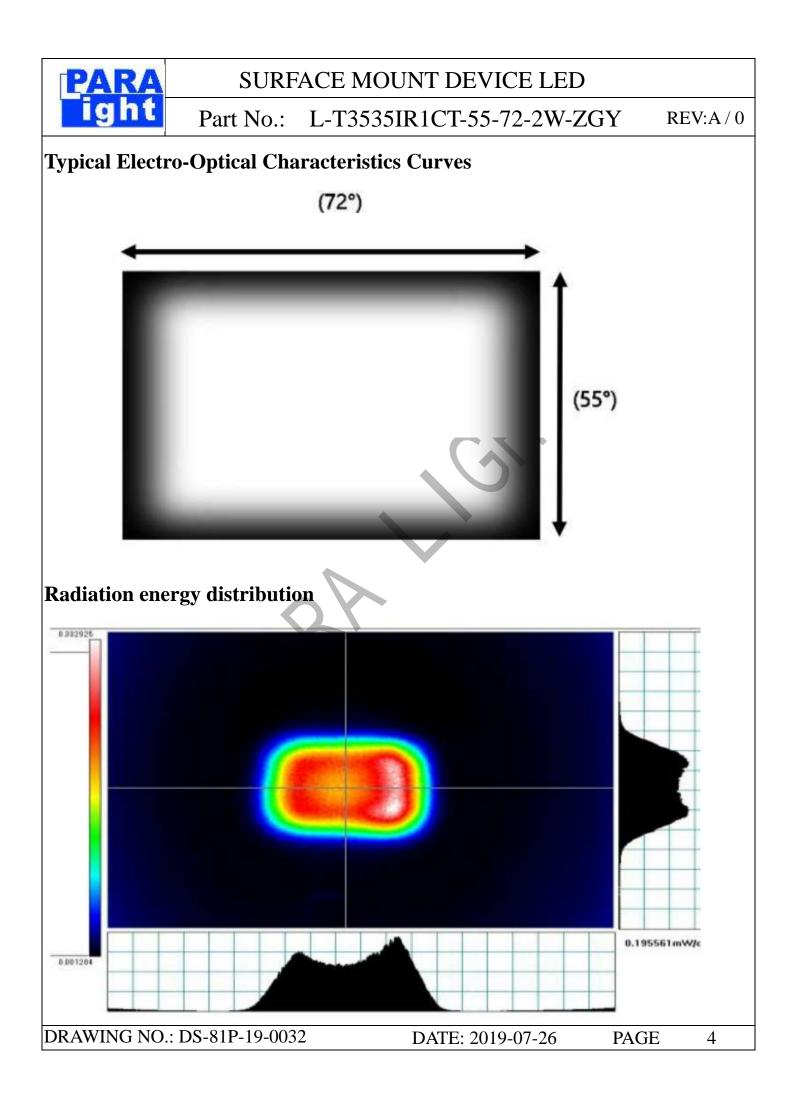
Parameter	Symbol	Rating	Datasheet	Unit
Forward Voltage	Vf	If=2.5A	2.0	V
Wavelength	λp	If=2.5A	940	nm
Radiant Power	Фе	If=2.5A	2000	mW
Slope Efficiency	SE		1	W/A
Spectral Width			0.8	nm
Divergence Angle(FWHM)	θ		72*55	deg
Threshold Current	If		0.22	А

IF-IV Curve

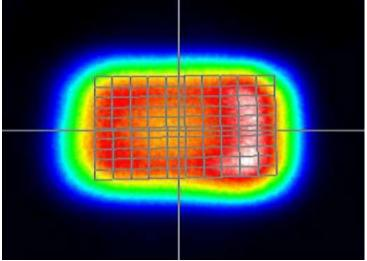


DRAWING NO.: DS-81P-19-0032

DATE: 2019-07-26 PAGE



SURFACE MOUNT DEVICE LED Ight Part No.: L-T3535IR1CT-55-72-2W-ZGY REV:A/0



Reliability Test

Classification	Test Item	Reference Standard	Test Conditions	Result
Endurance Test	Operation Life	MIL-STD-750:1026 MIL-STD-883:1005 JIS-C-7021 :B-1	Connect with a power IF=1250mA Ta=Under room temperature Test time=1,000hrs	0/100
	High Temperature High Humidity Storage	MIL-STD-202:103B J1S-C-7021 :B-11	Ta=+65℃±5℃ RH=90%-95% Test time=240hrs	0/100
	High Temperature Storage	MIL-STD-883:1008 JIS-C-7021 :B-10	High Ta=+85℃±5℃ Test time=1,000hrs	0/100
	Low Temperature Storage	JIS-C-7021 :B-12	Low Ta=-35°C±5°C Test time=1,000hrs	0/100
Environmental Test	Temperature Cycling	MIL-STD-202:107D MIL-STD-750:1051 MIL-STD-883:1010 JIS-C-7021 :A-4	-35℃ ~ +25℃ ~ +85℃ ~ +25℃ 60min 20min 60min 20min Test Time=5cycle	0/100
	Thermal Shock	MIL-STD-202:107D MIL-STD-750:1051 MIL-STD-883:1011	-35°C±5°C ~+85°C±5°C 20min 20min Test Time=10cycle	0/100
	Solder Resistance	MIL-STD-202:201A MIL-STD-750:2031 JIS-C-7021 :A-1	Preheating: 140°C -160°C, within 2 minutes. Operation heating: 235°C (Max.), within 10seconds. (Max.)	0/100

DRAWING NO.: DS-81P-19-0032

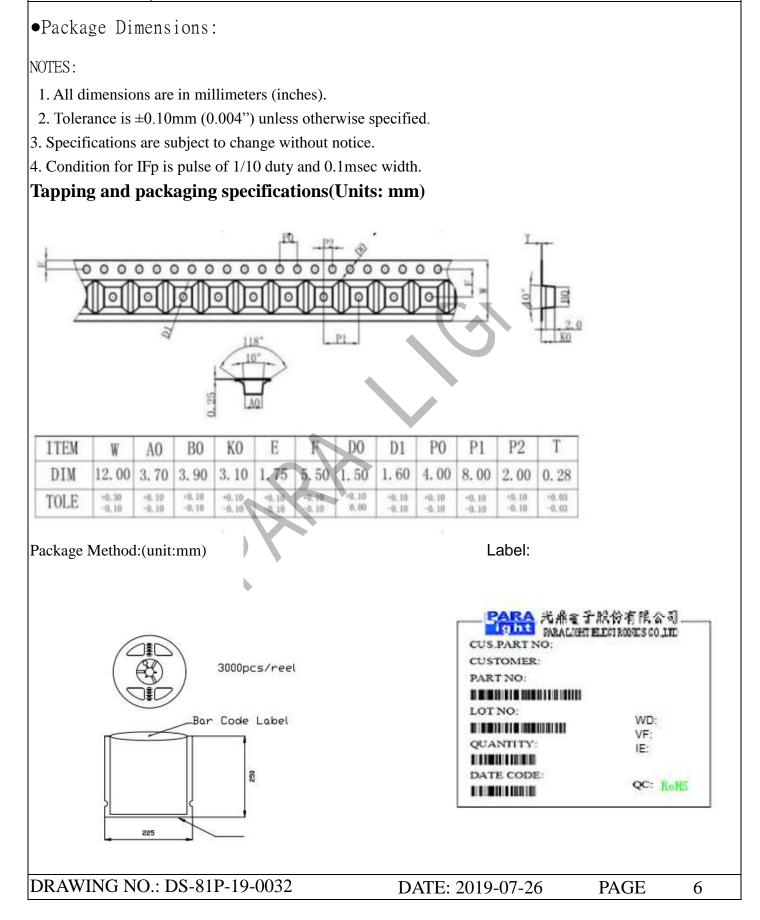
DATE: 2019-07-26 PAGE

1



Part No.: L-T3535IR1CT-55-72-2W-ZGY RE

REV:A / 0





Part No.: L-T3535IR1CT-55-72-2W-ZGY REV:A/0

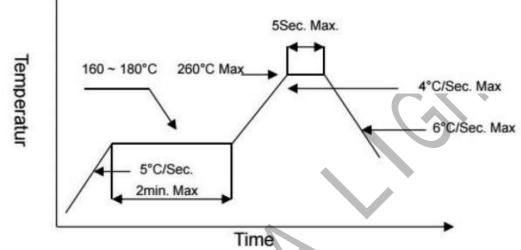
•Soldering :

1. Manual Of Soldering

The temperature of the iron tip should not be higher than $300^{\circ}C(572^{\circ}F)$ and Soldering within 3 seconds per solder-land is to be observed.

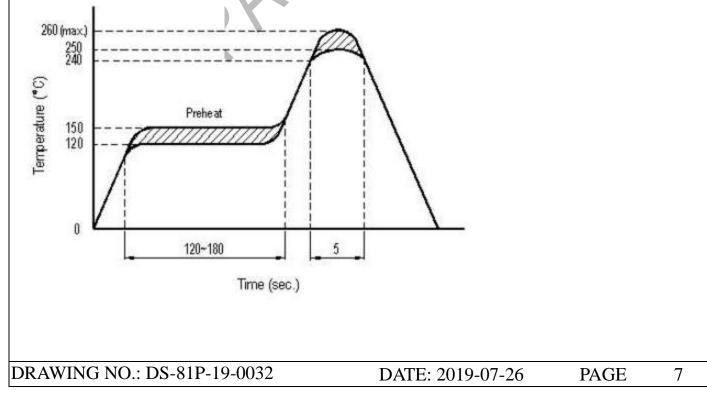
2. Reflow Soldering

Preheating : $140^{\circ}C \sim 160^{\circ}C \pm 5^{\circ}C$, within 2 minutes. Operation heating : $260^{\circ}C$ (Max.) within 10 seconds.(Max) Gradual Cooling (Avoid quenching).



3. DIP soldering (Wave Soldering) :

Preheating : $120^{\circ}C \sim 150^{\circ}C$, within 120~180 sec. Operation heating : $245^{\circ}C \pm 5^{\circ}C$ within 5 sec. 260°C (Max) Gradual Cooling (Avoid quenching)





Part No.: L-T3535IR1CT-55-72-2W-ZGY REV:A/0

• Handling :

Care must be taken not to cause to the lens portion of SYLED VCSEL while it is exposed to high temperature. Care must be taken not rub the lens portion of SYLED VCSEL with hard or sharp article such as the sand blast and the metal hook.

• Notes for designing:

Care must be taken to provide the current limiting resistor in the circuit so as to drive the SYLED VCSEL within the rated figures. Also, caution should be taken not to overload SYLED VCSEL with instantaneous voltage at the turning ON and OFF of the circuit. When using the pulse drive care must be taken to keep the average current within the rated figures. Also, the circuit should be designed so as be subjected to reverse voltage when turning off the SYLED VCSEL

•Storage:

In order to avoid the absorption of moisture, it is recommended to solder SYLED LEDs as soon as possible after unpacking the sealed envelope.

If the envelope is still packed, to store it in the environment as following:

(1) Temperature : 5°C-30°C(41°F)Humidity : RH 60 % Max.

(2) After this bag is opened, devices that will be applied to infrared reflow, vapor-phase reflow, or equivalent soldering process must be:

- a. Completed within 24 hours.
- b. Stored at less than 30% RH.
- (3) Devices require baking before mounting, if:
- (2) a or (2) b is not met.

(4) If baking is required, devices must be baked under below conditions: 12 hours at 60°C±3°C.

• Package and Label of Products:

Package: Products are packed in one bag of 3000 pcs (one taping reel) and a label is attached on each bag

8